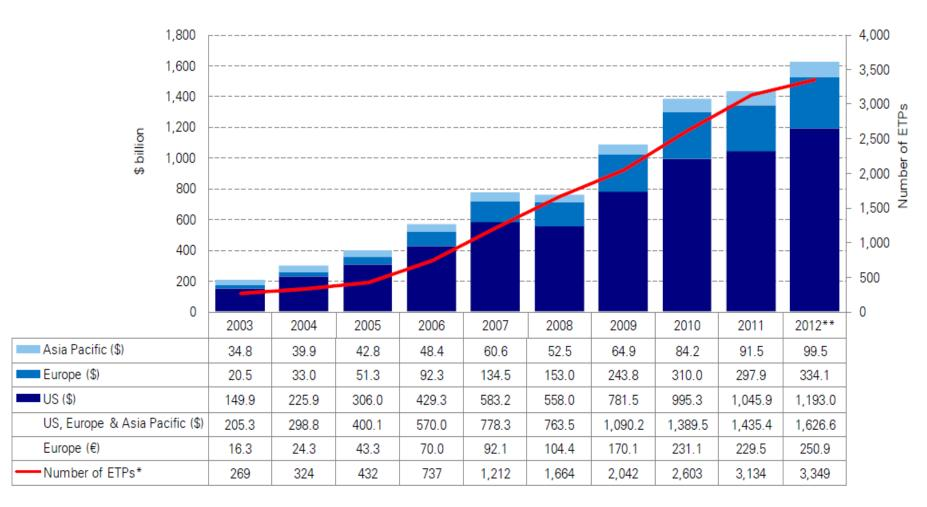


THE STATE OF THE ETF INDUSTRY IN 2012

Martin Kremenstein CIO and COO db-X Group NA Deutsche Bank

Passion to Perform

Global Growth of the ETF Industry



Source: Deutsche Bank, Bloomberg Finance LP, Reuters

Deutsche Bank

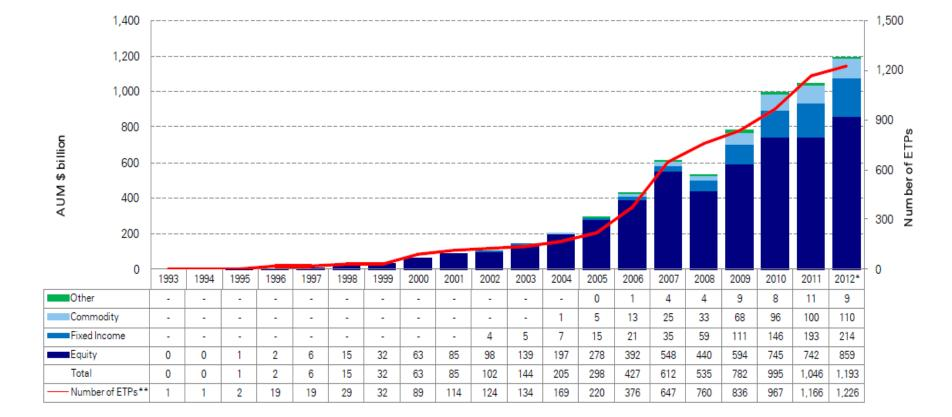
FOR INSTITUTIONAL USE ONLY. NOT FOR FURTHER DISTRIBUTION

/

FOR INSTITUTIONAL USE ONLY. NOT FOR FURTHER DISTRIBUTION

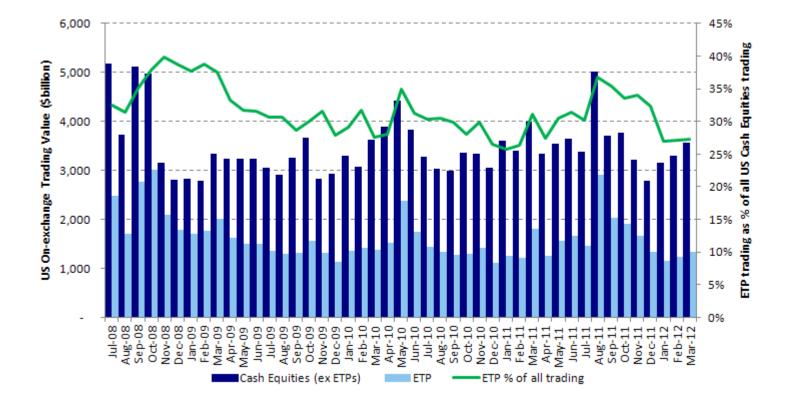


Source: Deutsche Bank, Bloomberg Finance LP, Reuters



Deutsche Bank

FOR INSTITUTIONAL USE ONLY. NOT FOR FURTHER DISTRIBUTION



Source: Deutsche Bank, Bloomberg Finance LP, Reuters

Deutsche Bank

Largest US ETPs



ETP Name	Issuer	Asset Class & Structure	BBG Ticker	TER	AUM \$ MM
SPDR S&P 500 ETF	State Street GA	Equity ETF	SPY US	0.09%	105,621
SPDR Gold Shares	State Street GA	Commodity ETF	GLD US	0.40%	68,743
Vanguard Emerging Markets ETF	Vanguard	Equity ETF	VWO US	0.20%	54,238
iShares MSCI Emerging Markets	BlackRock	Equity ETF	EEM US	0.67%	39,668
iShares MSCI EAFE	BlackRock	Equity ETF	EFA US	0.34%	38,015
PowerShares QQQ Nasdaq 100	PowerShares	Equity ETF	QQQ US	0.20%	35,676
iShares S&P 500	BlackRock	Equity ETF	IVV US	0.09%	29,995
iShares Barclays TIPS Bond Fund	BlackRock	Fixed Income ETF	TIP US	0.20%	22,232
Vanguard Total Stock Market ETF	Vanguard	Equity ETF	VTLUS	0.07%	21,482
iShares iBoxx \$ Investment Grade Corporate Bond Fund	BlackRock	Fixed Income ETF	LQD US	0.15%	19,790
iShares Russell 1000 Growth	BlackRock	Equity ETF	IWF US	0.20%	16,683
Vanguard Total Bond Market ETF	Vanguard	Fixed Income ETF	BND US	0.11%	15,270
iShares Russell 2000	BlackRock	Equity ETF	IWM US	0.26%	14,870
iShares Barclays Aggregate Bond Fund	BlackRock	Fixed Income ETF	AGG US	0.22%	14,735
iShares iBoxx \$ High Yield Corporate Bond Fund	BlackRock	Fixed Income ETF	HYG US	0.50%	14,508
SPDR Dow Jones Industrial Average ETF	State Street GA	Equity ETF	DIA US	0.18%	12,603
iShares Russell 1000 Value	BlackRock	Equity ETF	IWD US	0.20%	12,257
SPDR Barclays Capital High Yield Bond ETF	State Street GA	Fixed Income ETF	JNK US	0.40%	12,028
Vanguard REIT ETF	Vanguard	Equity ETF	VNQ US	0.12%	11,455
iShares S&P MidCap 400	BlackRock	Equity ETF	UH US	0.21%	10,993

Source: Deutsche Bank, Bloomberg Finance LP, Reuters

FOR INSTITUTIONAL USE ONLY. NOT FOR FURTHER DISTRIBUTION

Important Disclaimers

Legal Disclaimers

Ζ

The information herein is believed to be reliable and has been obtained from sources believed to be reliable, but Deutsche Bank ("DB") makes no representation or warranty, express or implied, with respect to the fairness, correctness, accuracy, reasonableness or completeness of such information. In addition we have no obligation to update, modify, or amend this communication or to otherwise notify a recipient in the event that any matter stated herein, or any opinion, projection, forecast or estimate set forth herein, changes or subsequently becomes inaccurate.

We are not acting and do not purport to act in any way as an advisor or in a fiduciary capacity. We therefore strongly suggest that recipients seek their own independent advice in relation to any investment, financial, legal, tax, accounting or regulatory issues discussed herein. Analyses and opinions contained herein may be based on assumptions that if altered can change the analyses or opinions expressed. Nothing contained herein shall constitute any representation or warranty as to future performance of any financial instrument, credit, currency rate or other market or economic measure. Furthermore, past performance is not necessarily indicative of future results. Past index levels are not necessarily indicative of future changes, positive or negative, in the index levels.

This communication is provided for information purposes only. It is not an offer to sell, or a solicitation of an offer to buy, any security, nor to enter into any agreement or contract with Deutsche Bank AG or any affiliates. Any offering or potential transaction that may be related to the subject matter of this communication will be made pursuant to separate and distinct documentation and in such case the information contained herein will be superseded in its entirety by such documentation in final form.

Because this communication is a summary only it may not contain all material terms, and therefore this communication in and of itself should not form the basis for any investment decision. Financial instruments that may be discussed herein may not be suitable for all investors, and potential investors must make an independent assessment of the appropriateness of any transaction in light of their own objectives and circumstances, including the possible risks and benefits of entering into such a transaction. By accepting receipt of this communication the recipient will be deemed to represent that they possess, either individually or through their advisers, sufficient investment expertise to understand the risks involved in any purchase or sale of any financial instrument, if applicable, as discussed herein. If a financial instrument is denominated in a currency other than an investor's currency, a change in exchange rates may adversely affect the price or value of, or the income derived from, the financial instrument, and any investor in that financial instrument effectively assumes currency risk. Prices and availability of any financial instruments described in this communication are subject to change without notice

Securities and investment banking activities in the United States are performed by Deutsche Bank Securities Inc., member NYSE, FINRA, and SIPC, and its broker-dealer affiliates. Lending and other commercial banking activities in the United States are performed by Deutsche Bank AG, and its banking affiliates. This communication and the information herein is confidential and may not be reproduced or distributed in whole or in part without our prior written consent.

© 2011 Deutsche Bank AG.

Deutsche Bank