

Brandywine Global Investment Management, LLC

2929 Arch Street, 8th Floor / Philadelphia, PA 19104

North America 800 348 2499 / 215 609 3500 Asia 65 6536 6213 Europe 44 (0) 207 786 6360

brandywineglobal.com

April 25, 2011

Presented by

Jack P. McIntyre, CFA

Portfolio Manager, Global Fixed Income

Why Global Bonds?

The information contained in this presentation is obtained from sources believed to be reliable, accurate and current as of the presentation date. Brandywine Global will not undertake to supplement, update or revise such information at a later date. The information contained herein is for informational purposes only and is not intended to be a recommendation, investment advice, forecast or guarantee of future results. This is not an offer or a solicitation for any products or services in any jurisdiction. There may be additional risks associated with international investments. International securities may be subject to market/currency fluctuations, investment risks and other risks involving foreign economic, political, monetary, taxation, auditing and/or legal factors. International investing may not be for everyone. Fixed income securities are subject to credit risk and investment. International investing may not be suitable for everyone. All indices discussed herein are unmanaged and not available for direct investment

Portfolio Goals for Global Fixed Income Investing

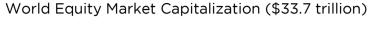
Enhance Returns

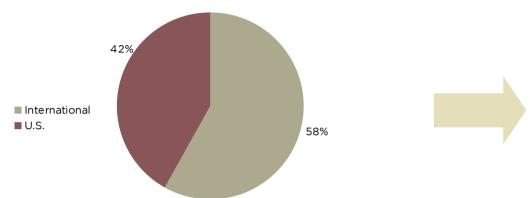
- Pick-up additional "opportunistic yield"
- Positive currency returns (growing influence)
- Spread contraction (credit returns)

Reduce Risk

- Portfolio diversification
- Lower interest rate risk exposure

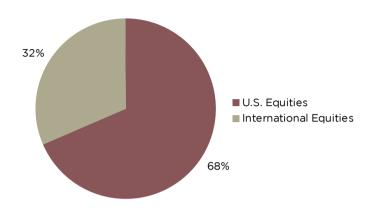
Investors Are More Diversified In Equities Than Bonds





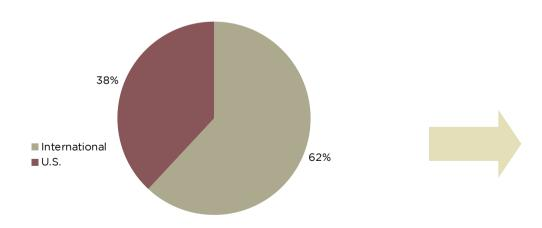
 $Source:\ Legg\ Mason-Bonds\ Without\ Borders$

Average Institutional Equity Allocation



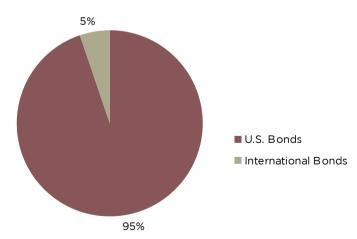
Source: Greenwich Associates

World Bond Market Capitalization (\$62.7 trillion)



Source: Legg Mason – Bonds Without Borders

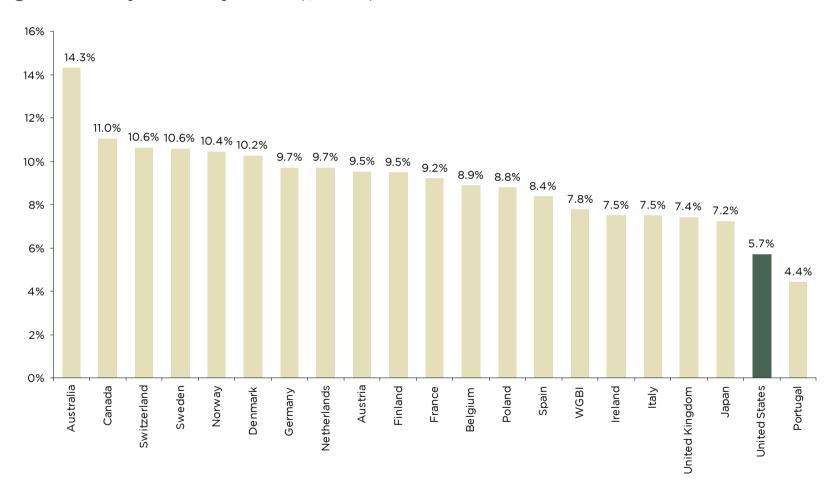
Average Institutional Bond Allocation



Source: Greenwich Associates

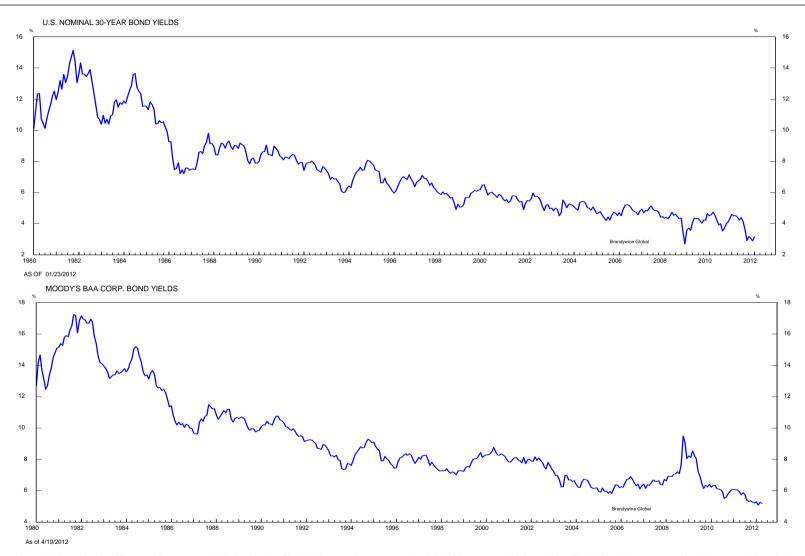
For Illustrative purposes only. The above are the views of Brandywine Global and are not intended as a forecast or guarantee of future results. Brandywine Global's selection process may prove incorrect, which may have a negative impact on performance. Data is obtained from Legg Mason (©2011, Legg Mason, Inc.) and Greenwich Associates (©2011, Greenwich Associates) and is believed to be reliable and accurate. This data is for informational purposes only. There may be additional risks associated with international investments. International securities may be subject to market/currency fluctuations, investment risks, and other risks involving foreign economic, political, monetary, taxation, auditing and/or legal factors. International investing may not be suitable for everyone. Fixed income securities are subject to credit risk and interest rate risk. Diversification does not guarantee a profit or protect against loss.FOR FINANCIAL PROFESSIONAL USE ONLY. NOT FOR DISTRIBUTION TO THE GENERAL PUBLIC.

Enhancing Returns: 10-year country returns (\$-terms)



Source: Bloomberg – index provider for Citigroup World Government Bond Index which Brandywine believes to be reliable and accurate. Bloomberg provides Brandywine Global with Fixed Income Index returns and characteristics. This data is provided for informational use only. Indices are unmanaged and not available for direct investment. The countries discussed herein should not be perceived as investment recommendations. It should not be assumed that investments in countries listed were or will be prove to profitable, or that the investment decisions will make in the future will be profitable. Country weights with regard to any particular client account may vary based on any investment restrictions applicable to the account. There may be additional risks associated with international investments. International securities may be subject to market/currency fluctuations, investment risks involving foreign economic, political, monetary, taxation, auditing and/or legal factors. International investing may not be for everyone. Fixed income securities are subject to credit risk and investment. International investing may not be suitable for everyone. Past performance is no guarantee of future results.

How Much Lower Can U.S. Yields Go?



Data has been obtained by and used with permission of Thomson Datastream, which Brandywine Global believes to be accurate and reliable. Charts created by Brandywine Global. The views expressed herein represent the opinions of Brandywine Global Investment Management and are not intended as a forecast or guarantee of future results. The information contained in this presentation is obtained from sources believed to be accurate, reliable and current as of the presentation date. Brandywine Global will not undertake to supplement, update or revise such information at a later date. The information contained herein is for informational purposes only and is not intended to be a recommendation, investment advice, forecast or guarantee of future results. All indices discussed are unmanaged and not available for direct investment. There may be additional risks associated with international investments. International securities may be subject to market/currency fluctuations, investment risks, and other risks involving foreign economic, political, monetary, taxation, auditing and/or legal factors. International investing may not be suitable for everyone. Fixed Income securities are subject to credit risk and interest rate risk. U.S. Treasuries are direct debt obligations issued and backed by the "full faith and credit" of the U.S. government. The U.S. government guarantees the principal and interest payments on U.S. Treasuries when the securities are held to maturity. Unlike U.S. Treasury securities, debt securities issued by the federal agencies and instrumentalities and related investments may or may not be backed by the full faith and credit of the U.S. government. Even when the U.S. government guarantees principal and interest payments on securities, this guarantee does not apply to losses resulting from declines in the market value of these securities.

Objective - Reducing Additional Credit Risk, Capturing Yield

	S&P Rating	Yield	Spread to U.S. (in basis points)
As of 12/31/2011			
Australia	AAA	3.41	240
Austria	AAA	2.27	126
Canada	AAA	1.53	53
Denmark	AAA	1.08	7
Finland	AAA	1.58	57
France	AAA	2.28	127
Germany	AAA	1.25	24
Netherlands	AAA	1.49	48
Norway	AAA	1.73	72
Singapore	AAA	1.12	11
Sweden	AAA	1.26	25
Switzerland	AAA	0.40	-61
United Kingdom	AAA	1.86	85
United States	AA+	1.01	0
Belgium	AA	3.31	230
Japan	AA-	0.74	-27
Spain	AA-	4.26	325
Italy	Α	6.03	503
Malaysia	Α	3.30	229
Poland	Α	5.15	414
Mexico	A-	6.14	513
Ireland	BBB+	8.03	702
Portugal	BBB-	14.27	1326

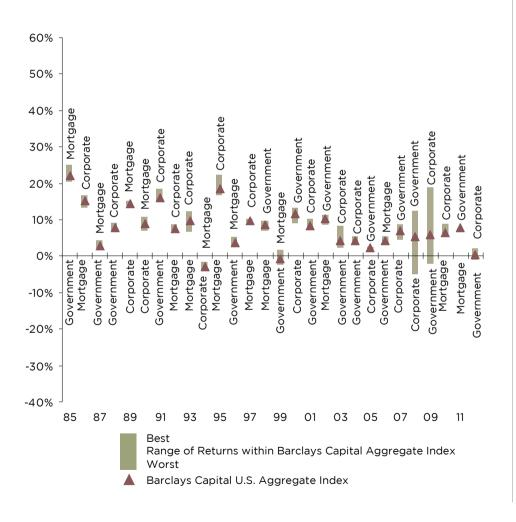
Investment Grade- High Credit worthiness AAA = Gilt edge, prime, maximum safety

AA = Very high grade, high quality

A = Upper Medium grade

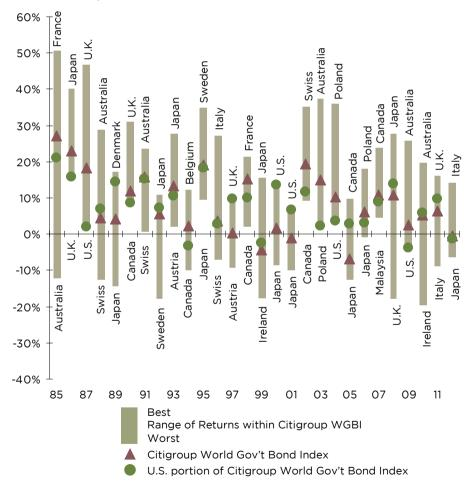
Domestic Dispersion Chart

• Limited dispersion equals limited opportunity



Global Bonds are an Opportunity Class

- Bond market returns vary widely across countries over time
- Opportunity to focus on overweighting the countries that are likely to outperform and underweighting those likely to underperform

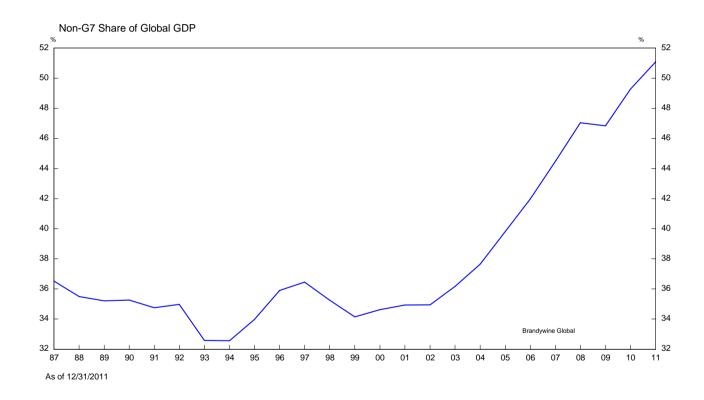


Data is obtained through Thomson Datastream ©2012, which Brandywine Global believes to be reliable and accurate. Thomson Datastream provides Brandywine Global with Fixed Income Index returns and characteristics. This data is provided for informational use only. Please refer to the Performance Disclosure and Footnotes in the Appendix at the end of this presentation for a description of the indices that Brandywine Global uses in connection with this strategy. Indices are unmanaged and not available for direct investment. The countries discussed herein should not be perceived as investment recommendations. It should not be assumed that investments in the countries listed were or will prove to be profitable, or that the investment decisions we make in the future will be profitable. Country weights with regard to any particular client account may vary based on any investment restrictions applicable to the account. International securities may be subject to market and currency fluctuations and other investment risks. Fixed income instruments are subject to credit risk and interest rate risk. Past performance is no guarantee of future results.

International Bond Correlations Are Compelling When Compared to Other Asset Classes As of 12/31/2011

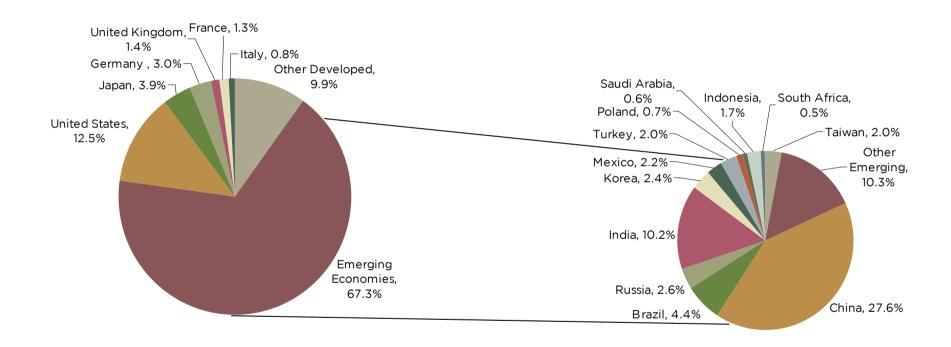
	Merrill Lynch U.S. Treasury Index	Merrill Lynch U.S. Corporate Index	Merrill Lynch U.S. Mortgage Backed Securities Index	Merrill Lynch U.S. High Yield Index	Merrill Lynch Global High Yield Index	Merrill Lynch Global Emerging Markets Sovereign Plus Index	Barclays Capital U.S. Aggregate Index	Barclays Capital Global Aggregate ex- U.S. Index	Index	
Merrill Lynch U.S. Treasury Index	1.00	0.70	0.85	-0.05	-0.19	0.16	0.93	0.44	-0.08	-0.06
Merrill Lynch U.S. Corporate Index	0.70	1.00	0.72	0.54	0.56	0.46	0.88	0.47	0.30	0.31
Merrill Lynch U.S. Mortgage Backed Securities Index	0.85	0.72	1.00	0.14	0.02	0.30	0.92	0.39	0.05	0.10
Merrill Lynch U.S. High Yield Index	-0.05	0.54	0.14	1.00	0.99	0.52	0.24	0.17	0.56	0.60
Merrill Lynch Global High Yield Index	-0.19	0.56	0.02	0.99	1.00	0.60	0.17	0.30	0.71	0.64
Merrill Lynch Global Emerging Markets Sovereign Plus Index	0.16	0.46	0.30	0.52	0.60	1.00	0.33	0.22	0.52	0.54
Barclays Capital U.S. Aggregate Index	0.93	0.88	0.92	0.24	0.17	0.33	1.00	0.48	0.10	0.14
Barclays Capital Global Aggregate ex-U.S. Index	0.44	0.47	0.39	0.17	0.30	0.22	0.48	1.00	0.42	0.16
MSCI EAFE Index (Net)	-0.08	0.30	0.05	0.56	0.71	0.52	0.10	0.42	1.00	0.74
S&P 500 Index	-0.06	0.31	0.10	0.60	0.64	0.54	0.14	0.16	0.74	1.00

New Economic Leadership For The Global Economy



A Global Rebalancing Is Under Way

Contribution To World GDP Growth (IMF) By Region & Country



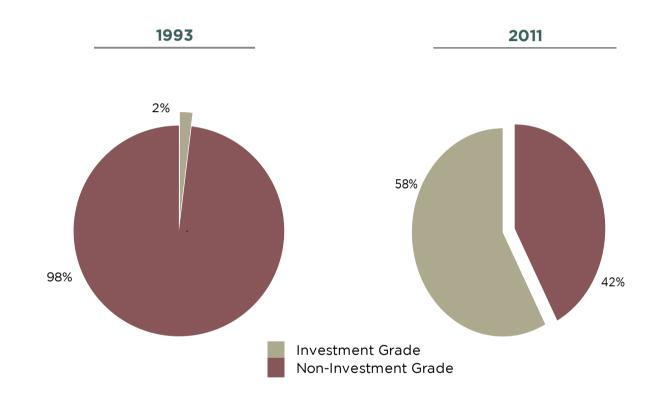
Source: Thomson Datastream, as of 12/31/2010

Data has been obtained by and used with permission of Thomson Datastream, which Brandywine Global believes to be accurate & reliable. The information contained in this presentation is obtained from sources believed to be accurate, reliable and current as of the presentation date. Brandywine Global will not undertake to supplement, update or revise such information at a later date. The information contained herein is for informational purposes only and is not intended to be a recommendation, investment advice, forecast or guarantee of future results. All indices discussed are unmanaged and not available for direct investment. There may be additional risks associated with international investments. International securities may be subject to market/currency fluctuations, investment risks, and other risks involving foreign economic, political, monetary, taxation, auditing and/or legal factors. International investing may not be suitable for everyone. Fixed Income securities are subject to credit risk and interest rate risk. Past performance is no guarantee of future results.

Developing Markets: Improving Credit Quality

Investment-Grade Emerging

Debt Markets	S&P Rating		
Chile	AA		
China	AA-		
Malaysia	Α		
Poland	Α		
South Africa	Α		
Brazil	A-		
Mexico	A-		
Colombia	BBB+		
Kazakhstan	BBB+		
Peru	BBB+		
Russia	BBB+		
Bulgaria	BBB		
Lithuania	BBB		
Tunisia	BBB		
Croatia	BBB-		
Panama	BBB-		
Turkey	BBB-		



AA = Very high grade, high quality
A = Upper medium grade
BBB = Lower medium grade

Source: Bloomberg Finance, LP. Index provider for J.P. Morgan EMBI and S&P Indices. Indices are unmanaged and not available for direct investment. Fixed income securities are subject to credit risk and interest rate risk. International securities may be subject to market/currency fluctuations, investment risks and other risks involving foreign economic, political, monetary, taxation, auditing and/or legal factors. International investing may not be for everyone. International investing may not be suitable for everyone. Past performance is no guarantee of future results.

Who We Are and What Distinguishes Us

As of 3/31/2012

Brandywine Global¹ is a mid-sized boutique investment firm

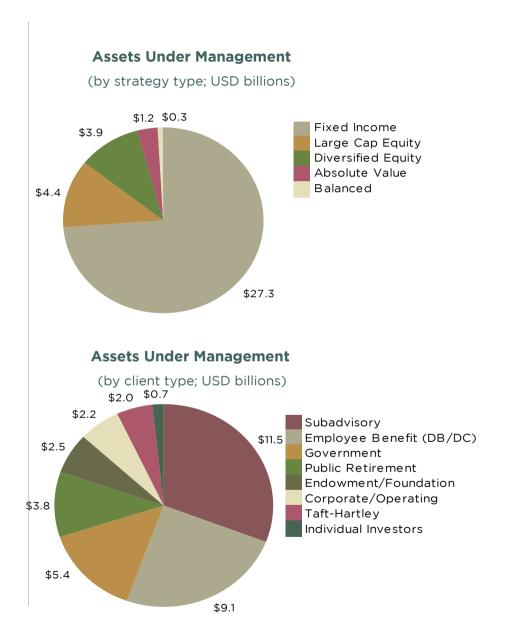
- \$37 billion under management in equity and fixed income strategies
- 159 employees worldwide, with headquarters in Philadelphia an office in San Francisco, a subsidiary in Singapore² and an operating unit in London³
- All strategies are focused on capturing value anomalies.

We value individual thought and responsibility

- Culture of partnership and teamwork
- Small teams of experienced, performance-driven investors
- Investment philosophies are tailored to the nature of the ass class.

Brandywine Global is an independent subsidiary of Legg Mason, Inc.⁴

- Brandywine Global operates as a fully autonomous entity, with complete control over investments, hiring, and compensation.
- Legg Mason provides certain corporate services such as internal audit, insurance, and international support - aimed at leveraging internal control and cost efficiencies.



¹Brandywine Global Investment Management. LLC, formerly known as Brandywine Asset Management, LLC.

²Brandywine Global Investment Management (Asia) Pte. Ltd.

³Brandywine Global Investment Management (Europe) Limited is authorized and regulated by the Financial Services Authority (the "FSA"). (FRN 472774). Registered in England and Wales, No. 06324517.

⁴As a wholly owned subsidiary of Legg Mason, Brandywine Global is affiliated through common ownership with all of Legg Mason's other subsidiaries and joint ventures. Please refer to Part II of our ADV for a discussion of the affiliates with whom Brandywine Global has a direct business relationship; for example, where we provide advisory services.

Investment Philosophy & Goals

Basic Tenets of Our Investment Philosophy

- We seek returns in the portfolio by:
 - Investing in bonds with the highest real yields
 - Actively managing currency exposures in order to protect principal and enhance returns
 - Patiently rotating among countries
 - Controlling risk by purchasing undervalued securities

Investment Goals:

- To outperform an index of developed global bond markets by at least 2% annually over rolling 5 year periods
- To provide long-term returns in excess of the rate of inflation
- To capture interest income and generate principal growth through capital appreciation when market conditions permit

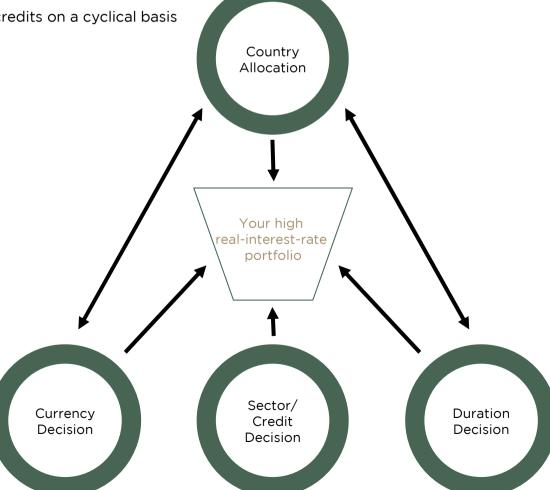
We Don't Believe In:

• Indexing/"benchmark-hugging"

Investment Process Overview

We search for:

- The highest real yield countries
- Supportive currencies
- Positive political and economic environments
- Attractive sectors and credits on a cyclical basis

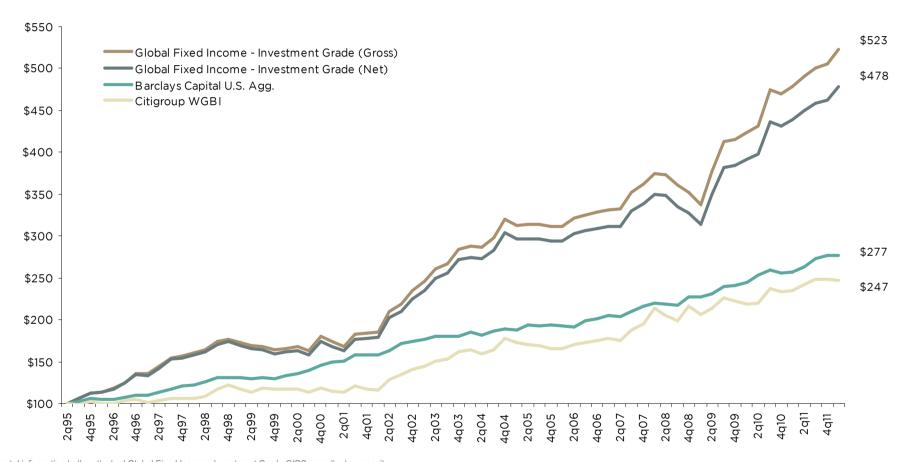


Global Fixed Income - Investment Grade: Growth of \$100

As of 3/31/2012

Growth of \$100*

Since July 1995



^{*}Supplemental information to the attached Global Fixed Income- Investment Grade GIPS-compliant composite

The growth of \$100 is calculated off the composite return (Global Fixed Income Investment-Grade) and uses returns applied to \$100 at inception. Data is obtained through Citigroup Inc. and Barclays Capital ©2012, which Brandywine Global believes to be reliable and accurate. The Citigroup World Government Bond Index (WGBI) measures the performance of fixed-rate local currency investment grade sovereign bonds. This widely adopted benchmark is currently comprised of sovereign debt from 23 countries denominated in 14 currencies. The index was created in 1986 and offers more than 25 years of index history. The Barclays Capital U.S. Aggregate Index represents securities that are SEC-registered, taxable, and dollar denominated. The index covers the U.S. investment grade fixed rate bond market, with index components for government and corporate securities, mortgage pass-through securities, and asset-backed securities. These major sectors are subdivided into more specific indices that are calculated and reported on a regular basis. Indices are unmanaged and not available for direct investment. This data is provided for informational use only. Returns are presented gross and net of management fees and include the reinvestment of all income. Gross returns will be reduced by investment advisory fees and other expenses that may be incurred in the management of the account. Net of fee performance was calculated using the highest management fee as described in Part II of the firm's ADV, which is available upon request. Please refer to the Appendix at the end of this presentation for a full description of Brandywine Global's fee schedule, and our GIPS compliant performance is no quarantee of future performance.

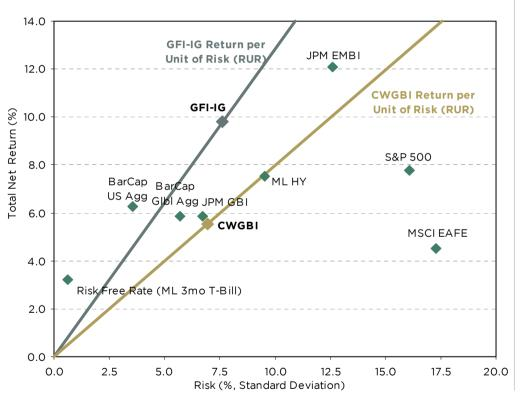
Global Fixed Income Investment Grade Correlation and Returns

As of 3/31/2012

882

Our strategy can be an excellent diversifier and has provided a strong return per level of risk

Risk versus Net Return* - Since June 30, 1995 (Annualized)



Comparative Statistics* - Since June 30, 1995

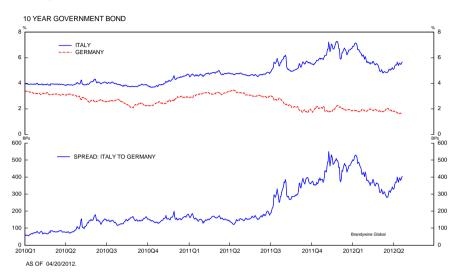
	Annualized Returns (%)	Annualized Standard Deviation (%)	Return per Unit of Risk (RUR)	Sharpe Ratio	Correlation
BGIM GFI Investment Grade Composite (Net)	9.79	7.63	1.28	0.86	
Citigroup World Government Bond Index (unhedged)	5.55	6.95	0.80	0.34	0.74
Barclays Capital U.S. Aggregate Bond Index	6.28	3.57	1.76	0.86	0.64
Barclays Capital Global Aggregate Bond Index	5.87	5.71	1.03	0.47	0.82
J.P. Morgan GBI Global Index	5.84	6.74	0.87	0.39	0.74
Merrill Lynch High Yield Masters II Index	7.53	9.53	0.79	0.45	0.44
MSCI EAFE Index	4.54	17.29	0.26	0.08	0.44
JP Morgan EMBI Global Index	12.07	12.61	0.96	0.70	0.39
S&P 500 Index	7.79	16.07	0.48	0.29	0.32

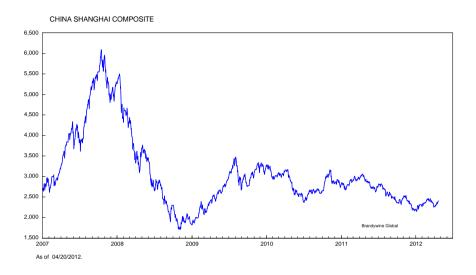
Data is obtained through Bloomberg LP ©2012, which Brandywine Global believes to be reliable and accurate. Bloomberg provides Brandywine Global fixed income index returns and characteristics. Performance results are presented on a net-of-fees basis and reflect the deduction of, among other things: management fees, brokerage commissions, administrative expenses, and accrued performance allocation or incentive fees, if any. Net performance includes the reinvestment of all dividends, interest, and capital gains. This data is provided for informational use only. Please refer to the Performance Disclosure and Footnotes in the Appendix at the end of this presentation for a description of the indices that Brandywine Global uses in connection with this strategy. Indices are unmanaged and are not available for direct investment. International securities may be subject to market and currency fluctuations and other investment risks. Fixed income instruments are subject to credit risk and interest rate risk. Past performance is no guarantee of future results.

^{*}Supplemental information to the attached GIPS-compliant Global Fixed Income Investment Grade composite

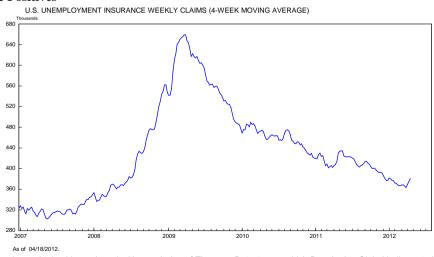
Global Markets: Prudence Demands Some Type Of Barbelled Approach To Portfolio Positioning

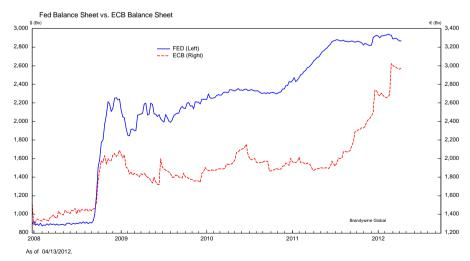
The Negatives





The Positives





Data has been obtained by and used with permission of Thomson Datastream, which Brandywine Global believes to be accurate and reliable. Charts created by Brandywine Global. The views expressed herein represent the opinions of Brandywine Global Investment Management and are not intended as a forecast or guarantee of future results. The information contained in this presentation is obtained from sources believed to be accurate, reliable and current as of the presentation date. Brandywine Global will not undertake to supplement, update or revise such information at a later date. The information contained herein is for informational purposes only and is not intended to be a recommendation, investment advice, forecast or guarantee of future results. All indices discussed are unmanaged and not available for direct investment. There may be additional risks associated with international investments. International securities may be subject to market/currency fluctuations, investment risks, and other risks involving foreign economic, political, monetary, taxation, auditing and/or legal factors. International investing may not be suitable for everyone. Fixed Income securities are subject to credit risk and interest rate risk. Past performance is no guarantee of future results.